**OPERATING**,

**MAINTENANCE &** 

PARTS MANUAL

SUPPLEMENT

**ARMY TYPE TROLLEY HOIST** 



Rated Loads: Army Type Trolley Hoists 1/4 through 12 tons.

# Follow all instructions and warnings for inspecting, maintaining and operating this trolley hoist.

The use of any trolley hoist presents some risk of personal injury or property damage. That risk is greatly increased if proper instructions and warnings are not followed. Before using this trolley hoist, each operator should become thoroughly familiar with all warnings, instructions and recommendations in this manual supplement. **Retain this manual supplement for future reference and use.** 

Forward this manual supplement to operator. Failure to operate equipment as directed in manual supplement may cause injury.



Before installing trolley hoist, fill in the information below.

Rated Load \_\_\_\_\_

Serial No. \_\_\_\_\_

Purchase Date \_\_\_\_\_

### SPECIFICATIONS

The Cyclone Hand Hoist has been expanded to include trolley suspended units. The CM Cyclone Army Type Trolley Hoist consists of the lightweight, durable Cyclone Hand Hoist rigidly suspended from a four wheel trolley. To suspend the hoist from the trolley, the upper hook is replaced by a pair of load bars. As a result, the components of the hoist including the lower hook parts are shown and described in Manual No. 646. The manual should also be used for operating instructions, safety procedures, inspections and maintenance procedures, lubrication information, troubleshooting, hoist exploded view, parts list and load chain reeving information.



#### **CM REPAIR/REPLACEMENT POLICY**

All Columbus McKinnon (CM) Cyclone Hand Hoists and Army Type Trolley Hoists are thoroughly inspected and performance tested prior to shipment. If any properly maintained Trolley Hoist develops a performance problem due to a material or workmanship defect, as verified by CM or an authorized service station, repair or replacement of the unit will be made to the original purchaser without charge. This repair/replacement policy applies only to Trolley Hoist installed, maintained and operated as outlined in this manual, and specifically excludes parts subject to normal wear, abuse, improper installation, improper or inadequate maintenance, hostile environmental effects, and unauthorized repairs/modifications.

We reserve the right to change materials or design if in our opinion, such changes will improve our product. Abuse, repair by an unauthorized person, or use of non-CM replacement parts voids the guarantee and could lead to dangerous operation. For full Terms of Sale, see Sales Order Acknowledgment. Also, refer to the back cover of Manual No. 646 for Limitations of Warranties, Remedies and Damages and, Indemnification and Safe Operation.

### **Army Type Trolley Hoists**

This compact trolley hoist features reduced headroom, side clearances and end approach which make it ideal for operation in tight spaces. Integral trolley has hardened universal tread flanged trackwheels which minimize rolling friction. CM's Internal Load Limiter<sup>™</sup> automatically guards against damaging overloads without increasing overall dimension. Capacities range from 1/4 thru 12 ton - plain or geared trolley. Adapts to a wide range of beam adjustments.



#### **SPECIFICATIONS**

Capacity	Capacity		1⁄4	1⁄2	1	11⁄2	2	3	4	5	6	8	10	12
0	Plain Trolley		4521	4522	4524	4525	4526	4527	4528	4529	4530	4531	4532	4533
Code	Geared Trolley		4541	4542	4544	4545	4546	4547	4548	4549	4550	4551	4552	4553
Standard Lift		Ft.	8	8	8	8	8	8	8	8	8	8	8	8
Strands of Chain			1	1	1	1	1	2	2	3	3	4	5	6
American Standard	Depth	ln.	6-12*	6-12*	6-12*	6-15	6-15	7-15	7-15	8-18	8-18	12-24	12-24	15-24
Shape Adjustment Ranges †	Flange Width	ln.	33/ <sub>8</sub> -5½	33/ <sub>8</sub> -5½	33/8-51/2	3 <sup>3</sup> /8-5 <sup>5</sup> /8	33/8-55/8	3 <sup>3</sup> /8-5 <sup>5</sup> /8	3 <sup>3</sup> /8-5 <sup>5</sup> /8	<b>4-6</b> <sup>1</sup> ⁄ <sub>4</sub>	<b>4-6</b> <sup>1</sup> ⁄ <sub>4</sub>	5-8	5-8	<b>5½-8</b>
Chain Pull to Lift Full Capacity Load		Lbs.	23	46	69	80	83	85	87	74	89	91	93	95
Chain Overhauled to Lift Load One Foot		Ft.	<b>22</b> ½	<b>22</b> ½	30	<b>40</b> ½	52	81	104	156	156	208	260	312
Minimum Headroom		ln.	11 <sup>7</sup> /16	11 <sup>7</sup> /16	11 <sup>3</sup> /4	15 <sup>5</sup> /16	15 <sup>5</sup> /16	19	19	<b>22<sup>9/</sup>16</b>	<b>23<sup>1</sup>/</b> 16	<b>29<sup>5</sup>/</b> 16	<b>29<sup>5</sup>/</b> 16	<b>31<sup>13</sup>/</b> 16
Minimum Radius	Curve	ln.	30	30	30	30	30	48	48	60	60	72	72	96

\* 1/4 thru 1 ton plain Trolley Hoist can be adapted to 4" & 5" depth - American Standard Shapes (2 5/8"-3" flange widths) - at no extra charge.

† Specify exact beam size when ordering.

### TROLLEY INSTALLATION



Operating the trolley hoist on a beam that has no rail stops may allow the trolley hoist to fall off the end of the beam.

#### **To Avoid Injury:**

Install rail stops at each end of the beam on which the trolley hoist is to operate.

The railstops must be positioned so as to not exert impact force on the hoist portion of the unit or the trolley wheels. They must contact the ends of the trolley side frames.

Due to the variations in beam flange widths, it is suggested that the beam flange width be measured to determine the exact distribution of spacer washers. The distance between trackwheel flanges (dimension "X") should be 1/8 to 3/16 inch greater than the beam flange width for straight runway beams, and 3/16 to 1/4 inch greater than the beam flange width if runway system includes sharp curves. Also, the use of other than CM supplied washers may result in trackwheel to beam flange variations and thus Figure 1 will not apply.

# WARNING

If washer spacing recommendations are not followed, trolley hoist may fall from beam.

#### To Avoid Injury:

Measure the actual beam flange on which the trolley hoist is to operate and use Figure 1 to determine the arrangement of the spacer washers for that flange width.

Immediately after installation, operate trolley with a capacity load over the entire length of runway or monorail system to be sure that all adjustments and operations are satisfactory.

When applying a load, it should be directly under the trolley. Avoid off center loading of any kind. Side loading may spread trolley side frames.

On systems with curves, the edges of the rail at the curved sections should be lightly lubricated with grease.

# WARNING

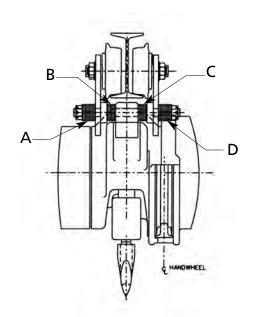
An excessively worn beam flange may fail and allow the trolley hoist to fall from the beam.

#### To Avoid Injury:

Periodically inspect the beam flange for wear. Replace beam if flange is worn.

Flowers								TIC					<u></u>		2115					
Flange 12 Ton																				
Width	1⁄2,	1/4 8	\$11	<b>Fon</b>	11/2	2 <b>&amp;</b>	2 T	on	3	& 4	I To	on	5	& 6	6 To	n	8,1	80	121	on
wium	Α	в	С	D	Α	В	С	D	Α	в	С	D	Α	В	С	D	Α	в	С	D
2 <sup>5</sup> /8	20	7	7	20																
2 <sup>3</sup> /4	19	8	8	19																
3	17	10	9	18																
3¼	16	11	11	16																
3 <sup>3</sup> /8	15	12	12	15	16	6	6	16												
3 <sup>5</sup> /8	14	13	13	14	14	8	7	15	13	0	0	13								
37/8	12	15	14	13	13	9	9	13	12	1	2	11								
4	9	16	15	12	12	10	10	12	11	2	3	10	14	0	0	15				
4 <sup>1</sup> /8	9	16	16	9	11	11	11	11	10	3	3	10	13	1	1	14				
4 <sup>5</sup> /8	7	20	19	8	8	14	13	9	7	6	6	7	10	4	4	11				
5	6	21	22	5	6	16	15	7	5	8	9	4	8	6	6	9	18	3	3	18
5 <sup>1</sup> /8	5	22	22	5	5	17	16	6	4	9	9	4	7	7	7	8	17	4	4	17
5¼	4	23	23	4	4	18	18	4	3	10	10	3	6	8	8	7	16	5	5	16
<b>5</b> ½	1	26	26	1	2	20	20	2	2	11	11	2	5	9	10	5	15	6	7	14
5 <sup>5</sup> /8					1	21	21	1	1	12	12	1	4	10	11	4	14	7	8	13
6													2	12	13	2	11	10	10	11
6¼													1	13	14	1	10	11	12	9
6 <sup>3</sup> /8																	9	12	12	9
7																	5	16	15	6
7 <sup>1</sup> /8																	5	16	16	5
7¼																	4	17	16	5
7 <sup>7</sup> /8																	0	21	20	1
8																	0	21	21	0

Figure 1



# INSPECTION

To maintain continuous and satisfactory operation, a regular inspection procedure must be initiated to replace worn or damaged parts before they become unsafe. Inspection intervals must be determined by the individual application and are based on the type of service to which your hoist will be subjected and the degree of exposure to wear, deterioration or malfunction of the critical components.

The type of service to which the hoist is subjected can be classified as "Normal", "Heavy" and "Severe".

**Normal Service.** Involves operation with randomly distributed loads within the rated load limit, or uniform loads less than 65% of rated load for not more than 25% of the time.

**Heavy Service.** Involves operating the hoist within rated load limit which exceeds normal service.

**Severe Service.** Is normal or heavy service with abnormal operating conditions.

Following are the recommended, minimum intervals of inspection. When the unit is subjected to extra heavy usage or dusty, gritty, moist, or other adverse atmospheric conditions, shorter time intervals must be assigned. During the Periodic Inspection, inspection must be made of all parts for unusual wear, corrosion effect or damage in addition to those specifically mentioned.

#### **Minimum Inspection Schedule**

**Frequent Inspections.** These inspections are visual examinations by the operator or other designated personnel. Records of such inspections are not required. The frequent inspections are to be performed monthly for normal service, weekly to monthly for heavy service, and daily to weekly for severe service and they should include those items listed in Table 1 of Manual No. 646.

**Periodic Inspections.** These inspections are visual inspections of external conditions by an appointed person. Records of periodic inspections are to be kept to provide the basis for continuing evaluation of the condition of the hoist.

Periodic inspections are to be performed yearly for normal service, semi-annually for heavy service and quarterly for severe service and they are to include those items listed in Table 2 of Manual No. 646.

Any parts that are deemed unserviceable are to be replaced with new parts before the unit is returned to service. It is very important that the unserviceable parts be destroyed and properly disposed of to prevent their possible future use as a repair item.

# PARTS LIST

#### **ORDERING INFORMATION**

The following information must accompany all correspondence or repair parts orders.

- 1) Hoist capacity.
- 2) Serial Number this is stamped on the hoist frames as shown below.

For parts orders also specify:

- 1) Quantity desired.
- 2) Key number of part.
- 3) Part name.
- 4) Part number.

When ordering replacement parts, consideration should be given to the need to replace other items: bearings, fasteners, gaskets, etc. Items that may be damaged or lost during disassembly or just unfit for future use because of deterioration from age or service.

# WARNING

Using "Commercial" or other manufacturer's parts to repair the Cyclone Hand and Army Type Trolley Hoists may cause load loss.

#### To Avoid Injury:

Order all replacement parts from CM. Parts may look alike but often CM parts are made of specific materials or processed to achieve specific properties.

Parts should be ordered from CM's Master Parts Depots conveniently located throughout the United States and Canada. Refer to page i of Manual No. 646 to locate the Master Parts Depot nearest you.

# CYCLONE ARMY TYPE TROLLEY HOIST PARTS LIST

						acity - Tons			
Key	No.		1/4,1/2 &1	3/4	1-1/2 & 2		5&6	8 & 10	12
	Req'd.	Part Name	46604	46604	-	rt Number	46202	46406	46504
646-264	1	Side Frame-Hoist Handwheel Side-Plain Trolley	46694	46684	46688	46381	46392	46406	46504
646 265	1	Side Frame-Hoist Handwheel Side-Geared Trolley	46375		46679	46381	46392	46406	46504
646-265	1	Side Frame-Hoist Geared Side-Plain Trolley	46695	46685	46689	46382	46393	46407	46505
	1	Side Frame-Hoist Geared Side-Geared Trolley	46376		46680	46383	46396	46500	46506
646-266	1	Upper Load Bar	46361	46686	46367	46378		46389	
646-267	1	Lower Load Bar	463		46368	46379	46200	46368	120
646-268	2	Suspension Bolt-Plain	46364	46366	46369	46380	46390	704	
	2	Suspension Bolt-Geared	46374		46371	46386	46394	704	428
646-269	4	Suspension Bolt Nut	9488				958818		
646-269A	4	Suspension Bolt Nut Cotter Pin	9883				988368		
646-270	2	Load Bar Screw	9467				946766		
646-270A	2	Load Bar Screw Lockwasher	9368				946767		
	4	Trackwheels (Plain Trolley)	357		50762	39016	39017		006
646-271	2	Trackwheels (Geared Trolley)		39002		39016	39017	39006	39006
	2	Trackwheels (With Gears)		35642					
		Trackwheel Stud-Plain	987	790	35838	39375	39377	393	79
	4	Trackwheel Stud Nut-Plain	982	520	948804	988097	982613	9881	58
		Trackwheel Stud Lockwasher-Plain	987	923	987924	987927	987928		-
		Trackwheel Stud-Plain Side-Geared		36361		39375	39377	393	79
646-272	2	Trackwheel Stud Nut-Plain Side-Geared		988155		988097	982613	9881	58
		Trackwheel Stud Lockwasher-Plain Side-Geared		987926		987927	987928	-	
		Trackwheel Stud-Geared Side-Geared		36362		39376	39378	393	80
	2	Trackwheel Stud Nut-Geared Side-Geared		988155		988097	982613	9881	
	<u> </u>	Trackwheel Stud Lockwasher-Geared Side-Geared		987926		987927	987928		
646-273	2	Capacity Label	946	768	946769	46772 46773		46776 46777	46778
646-273A	1	Warning Label	540	700	540705	936984			40770
646-274		Trolley Spacer Washers (Specify Amount. Req'd.)	948	700			58726		
040-274		Hanger Bolt Washers (Specify Amount Reg'd)	540	700				48701	
		Chain Anchor Bolt Washers (Specify Amount Req'd)						40701	958726
CAC 27C							045005	_	
646-276	2	Hanger Bolt Nut					945835		
C 4 C 27 C 4	4							945	835
646-276A	2	Hanger Bolt Cotter Pin					988382	-	-
	4							9883	
646-277	1	Hanger Assembly					46614	464	
646-278	1	Hanger Sheave					45085	45436 (8	Ton)
	2						-	45436 (10	& 12 Ton)
646-279	2	Hanger Sheave Bearing					83670	88542 (10	& 12 Ton)
	1				8	8542 (8 Ton)			-
646-280	2	Hanger Sheave Bearing Retainer					45151	-	-
646-281	1	Hanger Sheave Snap Ring					45765	-	-
646-282	2	Sheave Shaft						464	113
646-283	2	Keeper Plate						464	
646-284	4	Keeper Plate Screw						982	693
646-285	4	Keeper Plate Screw Lockwasher						982	
646-286	1	Dead End Block						46422 (8 T	
646-287	1	Dead End Pin						459	
646-288	1	Chain Anchor						48021 (10 Ton	
646-289	1	Sheave Hanger Bottom Plate				6415 (8 Ton)		40021 (10 101	
070-203	2					5 (10 & 12 Tor	2)		
646-290		Sheave Hanger Bottom Plate Screw				2706 (8 Ton)	<b>y</b>		
040-290	4	joneave nanger bottom Plate Screw				2706 (8 10h) 06 (10 & 12 To	n)		
	8	Hanger Bolt-PlainTrolley				0 (10 & 12 10			
	1						46391	-	-
CAC 204	2	Llan non Dolt Coons d Trailler					46205	464	
	1	Hanger Bolt-Geared Trolley					46395		-
	2							464	
646-292	1	Chain Anchor Bolt-Plain							70420
		Chain Anchor Bolt-Geared							70428
646-293	2	Chain Anchor Bolt Nut			-				958818
646-293A	2	Chain Anchor Bolt Cotter Pin							988368
646-294	2				4	6416 (8 Ton)			
	2	Hook Block Half				507 (12 Ton)			
	1	]							
	1	]			6502 (10 Ton - 46503 (10 Ton				
646-295	1	Hook Block Top Plate			-			46307	46305
646-296	6	Top Plate Screw			9467	81 (8 & 10 Tor	1)		
	<u> </u>					6781 (12 Ton)	·/		
010250	Q					5, 51 (12 1011)		046	780
	8	Hook Block Bolt							,00
646-297	2	Hook Block Bolt			-			_	<u>804</u>
646-297 646-298	2 2	Hook Block Bolt Nut						948	804
646-297 646-298 646-299	2 2 2	Hook Block Bolt Nut Hook Block Bolt Lockwasher						948 987	924
646-297 646-298 646-299 646-300	2 2 2 2	Hook Block Bolt Nut Hook Block Bolt Lockwasher Hook Block Bolt Pipe Spacer			  			948 987 464	924
646-297 646-298	2 2 2 2 2 2	Hook Block Bolt Nut Hook Block Bolt Lockwasher						948 987	924 120 -
646-297 646-298 646-299 646-300 646-301	2 2 2 2 2 3	Hook Block Bolt Nut Hook Block Bolt Lockwasher Hook Block Bolt Pipe Spacer Hook Block Sheave			  			948 987 464 45436	924
646-297 646-298 646-299 646-300	2 2 2 2 2 2	Hook Block Bolt Nut Hook Block Bolt Lockwasher Hook Block Bolt Pipe Spacer			  	-		948 987 464	924 120 -

### CYCLONE ARMY TYPE TROLLEY HOIST PARTS LIST

646-303         2           3         646-304         4           646-305         4           646-305         4           646-306         1           646-307         2           646-308         2           646-309         2           646-309         2           646-304         1           646-305         1           646-307         2           646-308         2           646-310         2           646-312         1           646-313         1           646-314         1           646-315         1           646-316         1           646-319         4           646-320         8           646-321         8           646-323         8           646-324         4           2         2           646-325         4           646-326         4           4         4           646-327         2           646-328         6           646-329         4           646-329         4      646-329 </th <th>Lower Hook Latch Kit Hook Trunnion Hook Thrust Bearing Hook Nut Hook Nut Pin Hook Sleeve Trackwheel Bearing Trackwheel Bearing Trackwheel Cone Trackwheel Bearing Washer Trackwheel Bearing Washer Trackwheel Snap Ring Trackwheel Spacer-Plain Trolley</th> <th></th> <th>(10 Ton Onl (10 Ton Or (10 Ton Or 5 - (10 Ton), 82119</th> <th>nly) nly)</th> <th>988 46006 52707 464 885 945836 983788 46425</th> <th>271 46304 71913 424</th>	Lower Hook Latch Kit Hook Trunnion Hook Thrust Bearing Hook Nut Hook Nut Pin Hook Sleeve Trackwheel Bearing Trackwheel Bearing Trackwheel Cone Trackwheel Bearing Washer Trackwheel Bearing Washer Trackwheel Snap Ring Trackwheel Spacer-Plain Trolley		(10 Ton Onl (10 Ton Or (10 Ton Or 5 - (10 Ton), 82119	nly) nly)	988 46006 52707 464 885 945836 983788 46425	271 46304 71913 424
646-303         2           3         3           646-304         4           646-305         4           646-305         4           646-307         2           646-308         2           646-309         2           646-309         2           646-309         2           646-304         1           646-305         1           646-309         2           646-310         2           646-312         1           646-313         1           646-314         1           646-315         1           646-316         1           646-319         4           646-320         8           646-321         8           646-323         8           646-323         8           646-324         4           2         2           646-325         4           646-326         4           4         4           646-327         2           646-328         6           64         4           646-328         6 <th>Hook Block Sheave Bolt Sheave Bolt Nut Sheave Bolt Lockwasher Chain Anchor Bolt Chain Anchor Bolt Nut Chain Anchor Bolt Lockwasher Hook Block Plate - Warning Label Hook Block Capacity Label Capacity Plate Screw Lower Hook Latch Kit Hook Trunnion Hook Thrust Bearing Hook Nut Hook Nut Hook Sleeve Trackwheel Bearing Trackwheel Cup Trackwheel Cone Trackwheel Snap Ring Trackwheel Spacer-Plain Trolley</th> <th>         </th> <th>(10 Ton Onl (10 Ton Or (10 Ton Or 5 - (10 Ton), 82119</th> <th>1y) 1y) , 46915 - (12</th> <th>988149 987924 987924 2 Ton) 988 46006 52707 462 885 945836 983788 46425</th> <th>46421  988149 987924 283 271 46304 71913 324 511 82468</th>	Hook Block Sheave Bolt Sheave Bolt Nut Sheave Bolt Lockwasher Chain Anchor Bolt Chain Anchor Bolt Nut Chain Anchor Bolt Lockwasher Hook Block Plate - Warning Label Hook Block Capacity Label Capacity Plate Screw Lower Hook Latch Kit Hook Trunnion Hook Thrust Bearing Hook Nut Hook Nut Hook Sleeve Trackwheel Bearing Trackwheel Cup Trackwheel Cone Trackwheel Snap Ring Trackwheel Spacer-Plain Trolley	         	(10 Ton Onl (10 Ton Or (10 Ton Or 5 - (10 Ton), 82119	1y) 1y) , 46915 - (12	988149 987924 987924 2 Ton) 988 46006 52707 462 885 945836 983788 46425	46421  988149 987924 283 271 46304 71913 324 511 82468
646-303         2           3         3           646-305         4           646-305         4           646-305         4           646-307         2           646-308         2           646-309         2           646-309         2           646-309         2           646-304         1           646-307         2           646-308         2           646-309         2           646-312         1           646-312         1           646-314         1           646-315         1           646-316         1           646-319         4           646-320         8           646-321         8           646-323         8           646-323         8           646-324         4           2         2           646-325         4           646-326         4           646-327         2           646-328         6           646-329         4           646-329         4           646-329	Hook Block Sheave Bolt Sheave Bolt Nut Sheave Bolt Lockwasher Chain Anchor Bolt Chain Anchor Bolt Nut Chain Anchor Bolt Lockwasher Hook Block Plate - Warning Label Hook Block Capacity Label Capacity Plate Screw Lower Hook Latch Kit Hook Trunnion Hook Thrust Bearing Hook Nut Hook Nut Hook Sleeve Trackwheel Bearing Trackwheel Cup Trackwheel Cone Trackwheel Snap Ring Trackwheel Spacer-Plain Trolley		(10 Ton Onl (10 Ton Or (10 Ton Or 5 - (10 Ton), 82119	1y) 1y) , 46915 - (12	988149 987924 987924 2 Ton) 988 46006 52707 462 885 945836 983788 46425	46421  988149 987924 283 271 46304 71913 324 511 82468
646-304         4           6         6           646-305         4           6         6           646-307         2           646-308         2           646-309         2           646-309         2           646-310         2           646-311         16           646-312         1           646-313         1           646-314         1           646-317         1           646-318         1           646-320         8           646-321         8           646-323         8           646-324         4           646-325         4           646-326         4           646-327         2           646-326         4           646-327         2           646-328         6           646-328         6           646-329         4           646-329         4           646-329         4           646-329         4           646-329         4	Sheave Bolt Lockwasher Chain Anchor Bolt Chain Anchor Bolt Nut Chain Anchor Bolt Lockwasher Hook Block Plate - Warning Label Hook Block Capacity Label Capacity Plate Screw Lower Hook Latch Kit Hook Trunnion Hook Trunnion Hook Nut Bearing Hook Nut Pin Hook Sleeve Trackwheel Bearing Trackwheel Cone Trackwheel Cone Trackwheel Snap Ring Trackwheel Spacer-Plain Trolley		(10 Ton Onl (10 Ton Or (10 Ton Or 5 - (10 Ton), 82119	1y) 1y) , 46915 - (12	987924 702 2 Ton) 988 46006 52707 464 885 945836 983788 46425	 988149 987924 283 271 46304 71913 124 511 82468
6           646-305         4           6         6           646-306         1           646-307         2           646-309         2           646-309         2           646-309         2           646-310         2           646-311         16           646-312         1           646-313         1           646-314         1           646-315         1           646-316         1           646-318         1           646-320         8           646-321         8           646-321         8           646-321         8           646-323         8           646-324         4           2         2           646-325         4           646-326         4           646-327         2           646-326         4           646-327         2           646-328         6           646-329         4           646-329         4           646-329         4      646-329         4 <t< td=""><td>Sheave Bolt Lockwasher Chain Anchor Bolt Chain Anchor Bolt Nut Chain Anchor Bolt Lockwasher Hook Block Plate - Warning Label Hook Block Capacity Label Capacity Plate Screw Lower Hook Latch Kit Hook Trunnion Hook Trunnion Hook Nut Bearing Hook Nut Pin Hook Sleeve Trackwheel Bearing Trackwheel Cone Trackwheel Cone Trackwheel Snap Ring Trackwheel Spacer-Plain Trolley</td><td></td><td>(10 Ton Onl (10 Ton Or (10 Ton Or 5 - (10 Ton), 82119</td><td>1y) 1y) , 46915 - (12</td><td>987924 702 2 Ton) 988 46006 52707 464 885 945836 983788 46425</td><td>988149 987924 283 271 46304 71913 124 511 82468</td></t<>	Sheave Bolt Lockwasher Chain Anchor Bolt Chain Anchor Bolt Nut Chain Anchor Bolt Lockwasher Hook Block Plate - Warning Label Hook Block Capacity Label Capacity Plate Screw Lower Hook Latch Kit Hook Trunnion Hook Trunnion Hook Nut Bearing Hook Nut Pin Hook Sleeve Trackwheel Bearing Trackwheel Cone Trackwheel Cone Trackwheel Snap Ring Trackwheel Spacer-Plain Trolley		(10 Ton Onl (10 Ton Or (10 Ton Or 5 - (10 Ton), 82119	1y) 1y) , 46915 - (12	987924 702 2 Ton) 988 46006 52707 464 885 945836 983788 46425	988149 987924 283 271 46304 71913 124 511 82468
646-305         4           6         6           646-306         1           646-307         2           646-308         2           646-309         2           646-309         2           646-310         2           646-311         16           646-312         1           646-314         1           646-315         1           646-316         1           646-318         1           646-319         4           646-320         8           646-321         8           646-323         8           646-324         4           22         2           646-323         8           646-324         4           22         2           646-325         4           646-326         4           646-327         2           646-328         6           646-329         4           646-329         4           646-329         4           646-329         4	Chain Anchor Bolt Chain Anchor Bolt Nut Chain Anchor Bolt Lockwasher Hook Block Plate - Warning Label Hook Block Capacity Label Capacity Plate Screw Lower Hook Latch Kit Hook Trunnion Hook Trunnion Hook Thrust Bearing Hook Nut Hook Nut Hook Nut Pin Hook Sleeve Trackwheel Bearing Trackwheel Cup Trackwheel Cone Trackwheel Cone Trackwheel Snap Ring Trackwheel Snap Ring Trackwheel Spacer-Plain Trolley	 46421 ( 988149 987924  46917 - (8 Ton), 46916      82113 	(10 Ton Onl (10 Ton Or (10 Ton Or 5 - (10 Ton), 82119	1y) 1y) , 46915 - (12	702 2 Ton) 988 46006 52707 464 885 945836 983788 46425	987924 283 271 46304 71913 124 511 82468
6           646-306         1           646-307         2           646-308         2           646-309         2           646-309         2           646-310         2           646-311         16           646-312         1           646-313         1           646-314         1           646-315         1           646-316         1           646-317         1           646-319         4           646-319         4           646-320         8           646-321         8           646-323         8           646-323         8           646-323         8           646-324         4           2         2           646-325         4           646-326         4           4         4           646-327         2           646-328         6           646-329         4           646-329         4           646-329         4           646-329         4      646-320         1	Chain Anchor Bolt Chain Anchor Bolt Nut Chain Anchor Bolt Lockwasher Hook Block Plate - Warning Label Hook Block Capacity Label Capacity Plate Screw Lower Hook Latch Kit Hook Trunnion Hook Trunnion Hook Thrust Bearing Hook Nut Hook Nut Hook Nut Pin Hook Sleeve Trackwheel Bearing Trackwheel Cup Trackwheel Cone Trackwheel Cone Trackwheel Snap Ring Trackwheel Snap Ring Trackwheel Spacer-Plain Trolley		(10 Ton Onl (10 Ton Or (10 Ton Or 5 - (10 Ton), 82119	1y) 1y) , 46915 - (12	702 2 Ton) 988 46006 52707 464 885 945836 983788 46425	283 271 46304 71913 124 511 82468
646-306         1           646-307         2           646-309         2           646-309         2           646-309         2           646-309         2           646-310         2           646-312         1           646-313         1           646-314         1           646-315         1           646-316         1           646-317         1           646-318         1           646-319         4           646-320         8           646-321         8           646-323         8           646-324         4           2         2           646-323         8           646-324         4           2         2           646-325         4           646-326         4           646-327         2           646-327         2           646-328         6           646-329         4           646-329         4           646-329         4           646-329         4           646-329	Chain Anchor Bolt Nut         Chain Anchor Bolt Lockwasher         Hook Block Plate - Warning Label         Hook Block Capacity Label         Capacity Plate Screw         Lower Hook         Latch Kit         Hook Trunnion         Hook Nut         Hook Nut Pin         Hook Sleeve         Trackwheel Cup         Trackwheel Cone         Trackwheel Snap Ring         Trackwheel Snap Ring         Trackwheel Spacer-Plain Trolley	46421 ( 988149 987924 	(10 Ton Onl (10 Ton Or (10 Ton Or 5 - (10 Ton), 82119	1y) 1y) , 46915 - (12	2 Ton) 988 46006 52707 464 885 945836 983788 46425	283 271 46304 71913 124 511 82468
646-307         2           646-308         2           646-309         2           646-309         2           646-309         2           646-310         2           646-311         16           646-312         1           646-314         1           646-315         1           646-316         1           646-317         1           646-318         1           646-319         4           646-320         8           646-321         8           646-323         8           646-324         2           2         646-323           646-324         4           2         2           646-325         4           646-326         4           646-327         2           646-327         2           646-327         2           646-327         2           646-327         2           646-328         6           4         4           646-329         4           646-329         4           646-329	Chain Anchor Bolt Nut         Chain Anchor Bolt Lockwasher         Hook Block Plate - Warning Label         Hook Block Capacity Label         Capacity Plate Screw         Lower Hook         Latch Kit         Hook Trunnion         Hook Nut         Hook Nut Pin         Hook Sleeve         Trackwheel Cup         Trackwheel Cone         Trackwheel Snap Ring         Trackwheel Snap Ring         Trackwheel Spacer-Plain Trolley	988149 987924 	(10 Ton Or (10 Ton Or 5 - (10 Ton), 82119	1y) 1y) , 46915 - (12	2 Ton) 988 46006 52707 464 885 945836 983788 46425	271 46304 71913 124 511 82468
646-308         2           646-309         2           646-309         2           646-309         2           646-309         2           646-310         2           646-311         16           646-312         1           646-315         1           646-316         1           646-316         1           646-317         1           646-318         1           646-319         4           646-320         8           646-321         8           646-323         8           646-324         4           2         2           646-323         8           646-324         4           2         2           646-325         4           646-326         4           646-327         2           646-327         2           646-327         2           646-328         6           4         4           646-329         4           646-329         4	Chain Anchor Bolt Lockwasher         Hook Block Plate - Warning Label         Hook Block Capacity Label         Capacity Plate Screw         Lower Hook         Latch Kit         Hook Trunnion         Hook Nut         Hook Nut Pin         Hook Sleeve         Trackwheel Bearing         Trackwheel Cup         Trackwheel Snap Ring         Trackwheel Snap Ring         Trackwheel Spacer-Plain Trolley	987924  46917 - (8 Ton), 46916           82113   	(10 Ton Or 5 - (10 Ton), 82119	ilý) , 46915 - (12	2 Ton) 988 46006 52707 464 885 945836 983788 46425	271 46304 71913 124 511 82468
646-309         2           646-309         2           646-310         2           646-311         16           646-312         1           646-313         1           646-314         1           646-315         1           646-316         1           646-317         1           646-318         1           646-319         4           646-320         8           646-321         8           646-323         8           646-324         4           2         2           646-325         4           646-326         4           646-327         2           646-326         4           646-327         2           646-328         6           646-329         4           646-329         4           646-329         4           646-329         4           646-329         4           646-329         4           646-329         4	Hook Block Plate - Warning Label         Hook Block Capacity Label         Capacity Plate Screw         Lower Hook         Latch Kit         Hook Trunnion         Hook Nut         Hook Nut         Hook Nut Pin         Hook Sleeve         Trackwheel Bearing         Trackwheel Cup         Trackwheel Cone         Trackwheel Snap Ring         Trackwheel Spacer-Plain Trolley	 46917 - (8 Ton), 46916        82113         	82119	, 46915 - (12	2 Ton) 988 46006 52707 464 885 945836 983788 46425	271 46304 71913 124 511 82468
646-310         2           646-310         2           646-311         16           646-312         1           646-313         1           646-314         1           646-315         1           646-316         1           646-317         1           646-318         1           646-319         4           646-320         8           646-321         8           646-321         8           646-323         8           646-324         4           2         2           646-325         4           646-326         4           646-327         2           646-326         4           646-327         2           646-328         6           646-329         4           646-329         4           646-329         4           646-329         4           646-329         4           646-329         4	Hook Block Capacity Label         Capacity Plate Screw         Lower Hook         Latch Kit         Hook Trunnion         Hook Thrust Bearing         Hook Nut         Hook Nut Pin         Hook Sleeve         Trackwheel Bearing         Trackwheel Cone         Trackwheel Snap Ring         Trackwheel Spacer-Plain Trolley		82119		2 Ton) 988 46006 52707 464 885 945836 983788 46425	271 46304 71913 124 511 82468
646-311         16           646-312         1           646-313         1           646-314         1           646-315         1           646-316         1           646-317         1           646-318         1           646-319         4           646-320         8           646-321         8           646-323         8           646-324         4           2         2           646-325         4           646-325         4           646-326         4           646-327         2           646-328         6           646-328         6           646-329         4           646-329         4           646-329         4           646-329         4           646-329         4           646-329         4           646-329         4           646-320         1	Capacity Plate Screw         Lower Hook         Latch Kit         Hook Trunnion         Hook Thrust Bearing         Hook Nut         Hook Nut Pin         Hook Sleeve         Trackwheel Bearing         Trackwheel Cup         Trackwheel Bearing Washer         Trackwheel Snap Ring         Trackwheel Spacer-Plain Trolley		82119		988 46006 52707 464 885 945836 983788 46425	46304 71913 124 511 82468
646-312         1           646-313         1           646-314         1           646-315         1           646-316         1           646-317         1           646-318         1           646-319         4           646-319         4           646-320         8           646-321         8           646-323         8           646-324         4           2         2           646-325         4           646-326         4           4         4           646-327         2           646-326         4           646-327         2           646-328         6           646-329         4           646-329         4           646-329         4           646-329         4           646-329         4           646-329         4           646-320         1	Lower Hook Latch Kit Hook Trunnion Hook Thrust Bearing Hook Nut Hook Nut Pin Hook Sleeve Trackwheel Bearing Trackwheel Bearing Trackwheel Cone Trackwheel Bearing Washer Trackwheel Bearing Washer Trackwheel Snap Ring Trackwheel Spacer-Plain Trolley		82119	82115	46006 52707 464 885 945836 983788 46425	46304 71913 124 511 82468
646-312         1           646-313         1           646-314         1           646-315         1           646-316         1           646-317         1           646-318         1           646-319         4           646-320         8           646-321         8           646-322         8           646-323         8           646-323         8           646-324         4           2         2           646-325         4           646-326         4           4         4           646-327         2           646-328         6           4         4           646-327         2           646-328         6           4         4           646-327         2           646-328         6           4         4           646-329         4           646-329         4           646-330         1	Latch Kit         Hook Trunnion         Hook Thrust Bearing         Hook Nut         Hook Nut Pin         Hook Sleeve         Trackwheel Bearing         Trackwheel Cone         Trackwheel Bearing Washer         Trackwheel Snap Ring         Trackwheel Spacer-Plain Trolley		82119	82115	52707 464 885 945836 983788 46425	71913 24 511 82468
646-314         1           646-314         1           646-315         1           646-316         1           646-317         1           646-318         1           646-319         4           646-320         8           646-321         8           646-322         8           646-323         8           646-324         4           2         2           646-325         4           646-326         4           646-327         2           646-328         6           4         4           646-327         2           646-328         6           4         4           646-327         2           646-328         6           4         4           646-327         2           646-328         6           4         4           646-329         4           646-329         4           646-330         1	Hook Trunnion         Hook Thrust Bearing         Hook Nut         Hook Nut Pin         Hook Sleeve         Trackwheel Bearing         Trackwheel Cone         Trackwheel Bearing Washer         Trackwheel Snap Ring         Trackwheel Spacer-Plain Trolley		82119	82115	464 885 945836 983788 46425	124 511 82468
646-315         1           646-316         1           646-316         1           646-317         1           646-318         1           646-319         4           646-320         8           646-321         8           646-323         8           646-323         8           646-324         4           2         2           646-325         4           646-325         4           646-326         4           4         2           646-325         4           646-326         4           646-327         2           646-328         6           4         4           646-327         2           646-328         6           4         4           646-329         4           646-329         4           646-329         4           646-329         4           646-330         1	Hook Thrust Bearing Hook Nut Hook Nut Pin Hook Sleeve Trackwheel Bearing Trackwheel Cup Trackwheel Cone Trackwheel Cone Trackwheel Bearing Washer Trackwheel Snap Ring Trackwheel Spacer-Plain Trolley		82119	82115	885 945836 983788 46425	511 82468
646-316         1           646-317         1           646-318         1           646-319         4           646-320         8           646-321         8           646-322         8           646-323         8           646-324         4           2         2           646-325         4           646-326         4           646-327         2           646-326         4           646-327         2           646-328         6           646-327         2           646-328         6           4         4           646-328         6           4         4           646-329         4           646-329         4           646-329         4           646-330         1	Hook Nut Hook Nut Pin Hook Sleeve Trackwheel Bearing Trackwheel Cup Trackwheel Cone Trackwheel Cone Trackwheel Bearing Washer Trackwheel Snap Ring Trackwheel Spacer-Plain Trolley		82119	82115	945836 983788 46425	82468
646-317         1           646-318         1           646-319         4           646-320         8           646-321         8           646-323         8           646-323         8           646-324         4           2         2           646-325         4           646-326         4           646-327         2           646-326         4           646-327         2           646-328         6           646-327         2           646-328         6           4         4           646-327         2           646-328         6           4         4           646-327         2           646-328         6           4         4           646-329         4           646-329         4           646-330         1	Hook Nut Pin Hook Sleeve Trackwheel Bearing Trackwheel Cup Trackwheel Cone Trackwheel Bearing Washer Trackwheel Bearing Washer Trackwheel Snap Ring Trackwheel Spacer-Plain Trolley			82115	983788 46425	
646-318         1           646-319         4           646-320         8           646-321         8           646-322         8           646-323         8           646-324         4           2         2           646-325         4           646-326         4           646-326         4           646-327         2           646-328         6           646-329         4           646-329         4	Hook Sleeve Trackwheel Bearing Trackwheel Cup Trackwheel Cone Trackwheel Bearing Washer Trackwheel Snap Ring Trackwheel Spacer-Plain Trolley			82115	46425	82466
646-319         4           646-320         8           646-321         8           646-322         8           646-323         8           646-324         4           2         2           646-325         4           646-326         4           646-326         4           646-327         2           646-328         6           646-329         4           646-329         4	Trackwheel Bearing         Trackwheel Cup         Trackwheel Cone         Trackwheel Bearing Washer         Trackwheel Snap Ring         Trackwheel Spacer-Plain Trolley	82113		82115		
646-320         8           646-320         8           646-321         8           646-322         8           646-323         8           646-324         4           2         2           646-325         4           646-326         4           4         4           646-327         2           646-328         6           4         4           646-329         4           646-329         4	Trackwheel Cup Trackwheel Cone Trackwheel Bearing Washer Trackwheel Snap Ring Trackwheel Spacer-Plain Trolley			82115		
646-321         8           646-322         8           646-323         8           646-324         4           2         2           646-325         4           646-326         4           646-327         2           646-328         6           646-329         4	Trackwheel Cone Trackwheel Bearing Washer Trackwheel Snap Ring Trackwheel Spacer-Plain Trolley					-
646-322         8           646-323         8           646-323         8           646-324         4           2         2           646-325         4           646-326         4           646-327         2           646-328         6           646-329         4	Trackwheel Bearing Washer Trackwheel Snap Ring Trackwheel Spacer-Plain Trolley				885	
646-323         8           646-323         8           646-323         8           646-324         4           2         2           646-325         4           646-326         4           4         4           646-327         2           646-328         6           466-329         4           646-329         4           646-330         1	Trackwheel Snap Ring Trackwheel Spacer-Plain Trolley				88519	
646-324         4           2         2           646-325         4           646-326         4           646-326         4           646-327         2           646-328         6           646-329         4           646-329         4           646-330         1	Trackwheel Spacer-Plain Trolley				810	
2           2           2           646-325           4           646-326           4           646-327           2           646-328           6           4           646-329           4           646-330					397	
2           646-325         4           646-326         4           4         4           646-327         2           646-328         6           4         4           646-329         4           646-330         1			39716	39717	810	
646-325         4           646-326         4           4         4           646-327         2           646-328         6           4         4           646-329         4           646-330         1	Trackwheel Spacer-Geared Trolley-Plain				810	
646-326 4 4 4 646-327 2 646-328 6 4 646-329 4 646-329 4 646-330 1	Trackwheel Spacer-Geared Trolley-Geared				39386	
4           4           44           646-327           2           646-328           6           4           646-329           4           646-330	Trackwheel Stud Washer	81014	81015	81016	-	-
4           646-327         2           646-328         6           4         6           646-329         4           646-330         1	Trackwheel Spacer Washer-Geared	82046				
646-327         2           646-328         6           4         4           646-329         4           646-330         1	Trackwheel Spacer Washer-Plain	987903				
646-328 6 4 646-329 4 646-330 1	Trackwheel Spacer Washer		82047	82048		-
4           646-329         4           646-330         1	Trackwheel Gear	35425	39382	39383	393	
646-329 4 646-330 1	Trackwheel Gear Pin	983777		983778		-
646-330 1	Traductional Construction				983	
0.0000	Trackwheel Gear Screw			46200	982	
646-331 1	Handwheel Shaft & Pinion	46677	46676	46398	465	101
010 331	Handwheel Shaft Bushing Handwheel		82054			
646-332 1 646-333 1			33143 59967			
646-333 1	Handwheel Key Handwheel Shaft Nut		988095			
646-335 1	Handwheel Shaft Lockwasher		986270			
646-336 1	Hand Chain Guide	46678	960270	E0.	152	
646-337 1	Hand Chain Guide Bushing	40078		587		
646-338 1	Guide Screw					
646-339 1	Guide Screw Nut			7065 5822		
646-340 1	Guide Screw Nut		853			
646-341 1	Guide Screw Lockwasher				224	
646-341 I			85808	986	224	
AIR			619022			
646-343 1	Hand Chain - Zinc Plated		945490			
040-545			945490			
646-344 1	Hand Chain - Zinc Plated Hand Chain Connecting Link Hand Chain Connecting Link - Zinc Plated					46918

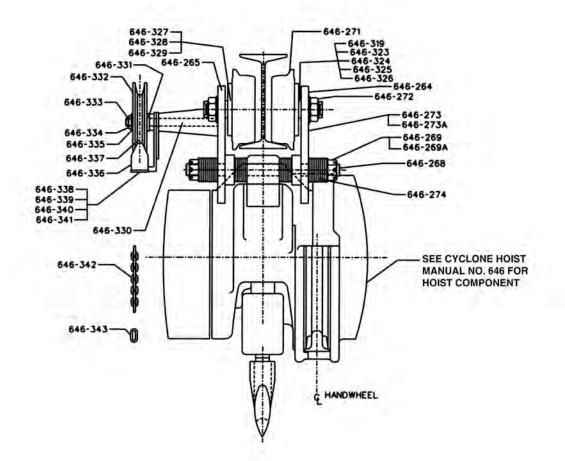
Part Numbers for packaged lubricants used in Cyclone Hand and Army Type Trolley Hoists

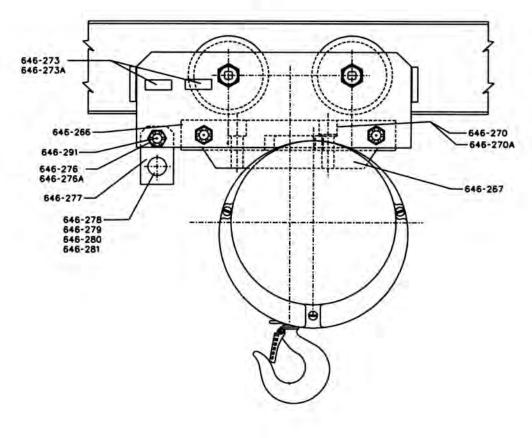
Lubricant Usage	Type of Lubricant	Part Numbers and packaged Quantities of Lubricants
Gears	Grease	28610 (1# can) 28632 (4# can)
Handwheel Threads	Spray	46698 (16 oz.)
Chain	Oil	28608 (1 pt. can) 28619 (1 gal. can)
Trackwheel Bearings	Grease	28610 (1# can) 28632 (4# can)
Trackwheel Gears	*Heavy Cup Grease	
Handwheel Shaft	*Light Machine Oil	

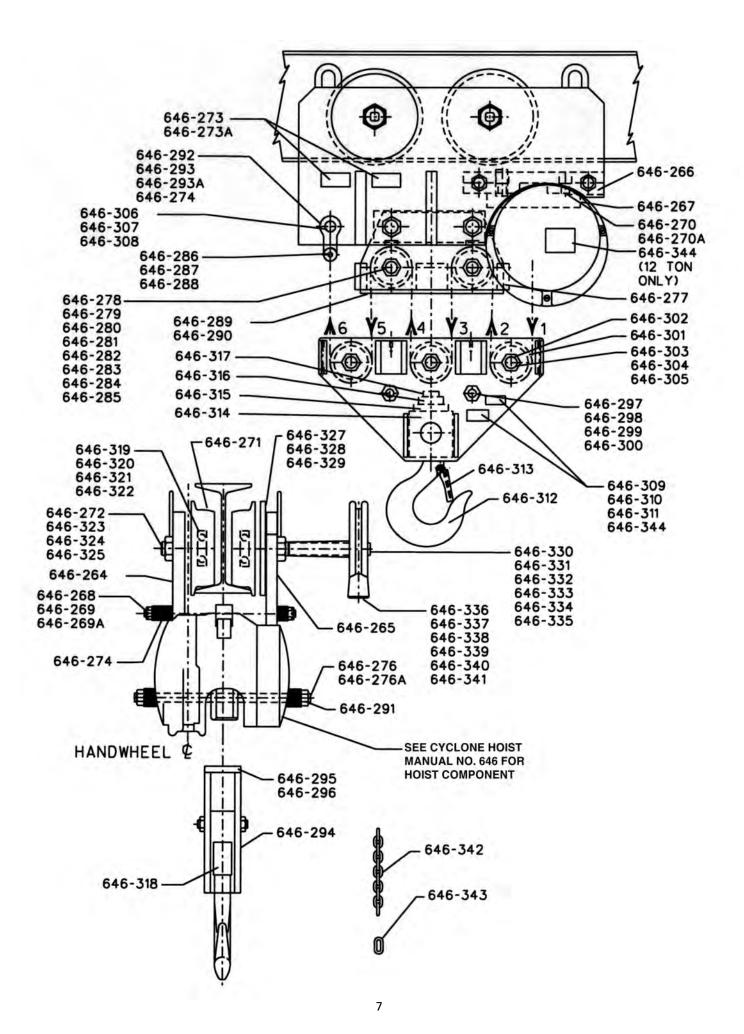
\*These are not furnished by CM in Packaged Quantities. When ordering lubricants, specify the type of lubricant, part number and packaged quantity required.

- Touch-up Paints for Cyclone Hand and Army Type Trolley Hoists:
  1. Hoist. Order \*\*(1) case (12-12 oz. Aerosol Cans) of Orange Touch-up paint Part Number 84190.
- 2. Trolley. Order \*\*(1) case (12-12 oz. Aerosol Cans) of Black Touch-up paint Part Number 84189.
- \*\* Touch-up paints are only available in case quantities.

# NOTE: When painting Hoists or Trolleys, also order warning labels, iden-tification labels, etc. that may be coated during painting.







NOTES

Note: When ordering parts, always furnish hoist model and serial number, motor horsepower, voltage, phase, frequency and rated capacity of hoist on which the parts are to be used.

For the location of the nearest Authorized Repair Station, Contact CM, (see inside front cover of Manual No. 646).

#### LIMITATION OF WARRANTIES, REMEDIES AND DAMAGES

THE WARRANTY STATED BELOW IS GIVEN IN PLACE OF ALL OTHER WARRANTIES, EXPRESS OR IMPLIED, OF MER-CHANTABILITY, FITNESS FOR A PARTICULAR PURPOSE, OR OTHERWISE, NO PROMISE OR AFFIRMATION OF FACT MADE BY ANY AGENT OR REPRESENTATIVE OF SELLER SHALL CONSTITUTE A WARRANTY BY SELLER OR GIVE RISE TO ANY LIABILITY OR OBLIGATION.

Seller warrants that on the date of delivery to carrier the goods are free from defects in workmanship and materials.

SELLER'S SOLE OBLIGATION IN THE EVENT OF BREACH OF WARRANTY OR CONTRACT OR FOR NEGLIGENCE OR OTHERWISE WITH RESPECT TO GOODS SOLD SHALL BE EXCLUSIVELY LIMITED TO REPAIR OR REPLACEMENT, F.O.B. SELLER'S POINT OF SHIPMENT, OF ANY PARTS WHICH SELLER DETERMINES TO HAVE BEEN DEFECTIVE or if Seller determines that such repair or replacement is not feasible, to a refund of the purchase price upon return of the goods to Seller.

Any action against Seller for breach of warranty, negligence or otherwise, must be commenced within one year after such cause of action occurs.

NO CLAIM AGAINST SELLER FOR ANY DEFECT IN THE GOODS SHALL BE VALID OR ENFORCEABLE UNLESS BUYER'S WRITTEN NOTICE THEREOF IS RECEIVED BY SELLER WITHIN ONE YEAR FROM THE DATE OF SHIPMENT. Seller shall not be liable for any damage, injury or loss arising out of the use of the goods if, prior to such damage, injury or loss, such goods are (1) damaged or misused following Seller's delivery to carrier; (2) not maintained, inspected, or used in compliance with applicable law and Seller's written instructions and recommendations; or (3) installed, repaired, altered or modified without compliance with such law, instructions or recommendations.

UNDER NO CIRCUMSTANCES SHALL SELLER BE LIABLE FOR INCIDENTAL OR CONSEQUENTIAL DAMAGES AS THOSE TERMS ARE DEFINED IN SECTION 2-715 OF THE UNIFORM COMMERCIAL CODE.

#### INDEMNIFICATION AND SAFE OPERATION

Buyer shall comply with and require its employees to comply with directions set forth in instructions and manuals furnished by Seller and shall use and require its employees to follow such instructions and manuals and to use reasonable care in the use and maintenance of the goods. Buyer shall not remove or permit anyone to remove any warning or instruction signs on the goods. In the event of personal injury or damage to property or business arising from the use of the goods, Buyer shall within 48 hours thereafter give Seller written notice of such injury or damage. Buyer shall cooperate with Seller in investigating any such injury or damage and in the defense of any claims arising therefrom.

If Buyer fails to comply with this section or if any injury or damage is caused, in whole or in part, by Buyer's failure to comply with applicable federal or state safety requirements, Buyer shall indemnify and hold Seller harmless against any claims, loss or expense for injury or damage arising from the use of the goods.



Alterations or modifications of equipment and use of nonfactory repair parts can lead to dangerous operation and injury.

#### TO AVOID INJURY:

- Do not alter or modify equipment.
- Do use only factory provided replacement parts.



Columbus McKinnon Corporation Industrial Products Division 140 John James Audubon Parkway Amherst, New York 14228-1197 1-800-888-0985 • Fax 716-689-5644